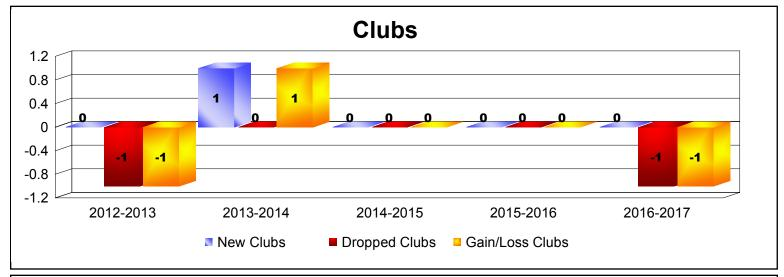
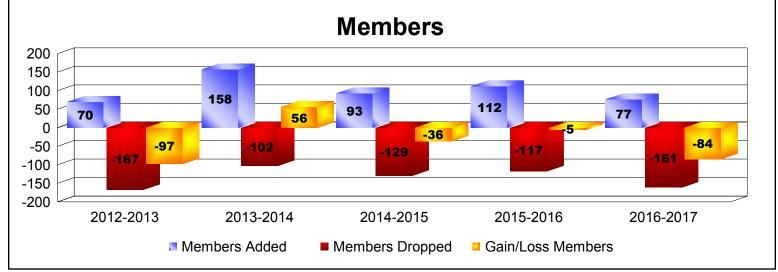
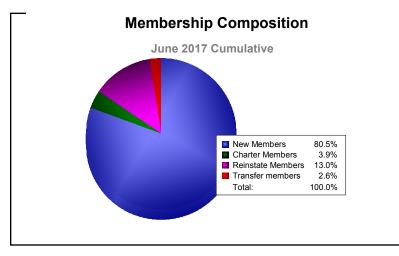
District 51 C

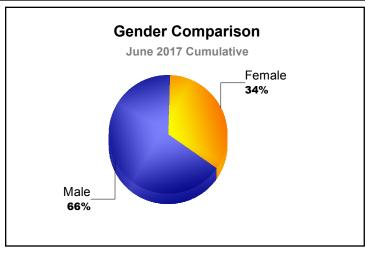
As of June 2017 Cumulative

Year	New Clubs	Dropped Clubs	Gain/ Loss Clubs	New Members	Charter Members	Reinstate Members	Transfer Members	Total Member Added	Total Members Dropped	Gain/ Loss Members
2012-2013	0	-1	-1	67	1	0	2	70	-167	-97
2013-2014	1	0	1	107	34	12	5	158	-102	56
2014-2015	0	0	0	83	1	3	6	93	-129	-36
2015-2016	0	0	0	105	0	4	3	112	-117	-5
2016-2017	0	-1	-1	62	3	10	2	77	-161	-84
Average	0	0	0	85	8	6	4	102	-135	-33







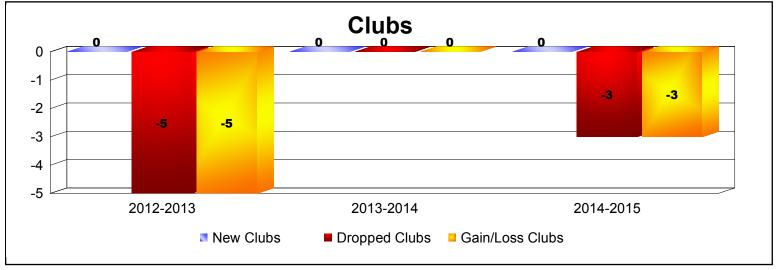


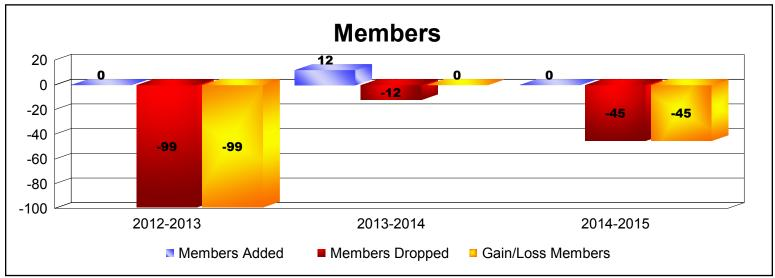
MBR0065 Page 1 of 2 7/21/2017 12:53:02PM

District 51 C

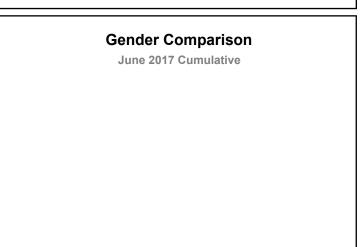
As of June 2017 Cumulative

Year	New Clubs	Dropped Clubs	Gain/ Loss Clubs	New Members	Charter Members	Reinstate Members	Transfer Members	Total Member Added	Total Members Dropped	Gain/ Loss Members
2012-2013	0	-5	-5	0	0	0	0	0	-99	-99
2013-2014	0	0	0	0	0	12	0	12	-12	0
2014-2015	0	-3	-3	0	0	0	0	0	-45	-45
Average	0	-3	-3	0	0	4	0	4	-52	-48









MBR0065 Page 2 of 2 7/21/2017 12:53:02PM